

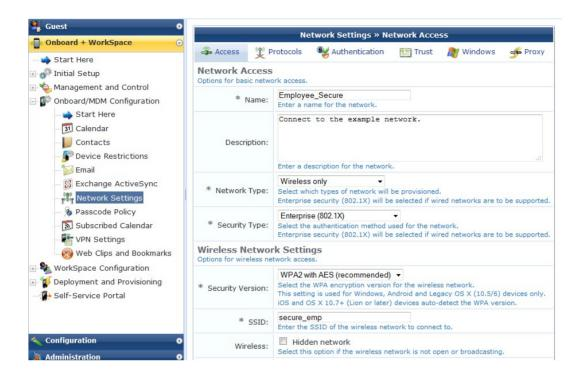
Aruba Certified Clearpass Professional v6.3

Verson: Demo

[Total Questions: 10]

Question No: 1

Refer to the screenshot below:



Which of the following statements is true regarding the above configuration for network settings? (Choose 2)

- A. Onboarded devices will connect to Employee_Secure SSID after provisioning.
- B. Onboarded devices will connect to secure_emp SSID after provisioning.
- **C.** Users will connect to Employee_Secure SSID for provisioning their devices.
- D. Users must enter a Pre-shared key to connect to the network.
- E. Users will do 802.1X authentication when connecting to the SSID.

Answer: B,E

Question No: 2

Anadministrator enabled the Pre-auth check for their guest self-registration. At what stage in the registration process is this check performed?

- **A.** Before the user self-registers.
- **B.** After the user self-registers; before the user logs in.
- C. After the userlogs in; before the NAD sends an authentication request.

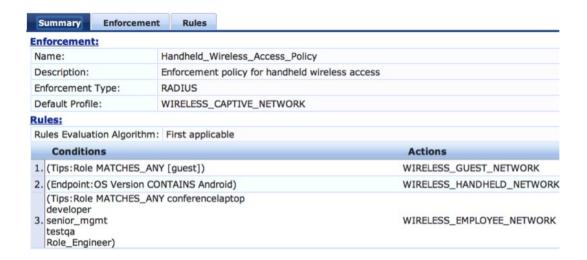
HP HPE6-A14: Practice Test

- **D.** After the user logs in; after the NAD sends an authentication request.
- **E.** When a user is re-authenticating to the network.

Answer: C

Question No: 3

Refer to the screen capture below:



A user who is tagged with the ClearPass roles of Role_Engineer and developer, but not testqa, connects to the network with a corporate Windows laptop. What Enforcement Profile is applied?

- A. WIRELESS CAPTIVE NETWORK
- **B.** WIRELESS_HANDHELD_NETWORK
- C. WIRELESS_GUEST_NETWORK
- D. WIRELESS EMPLOYEE NETWORK
- E. Deny Access

Answer: D

Question No: 4

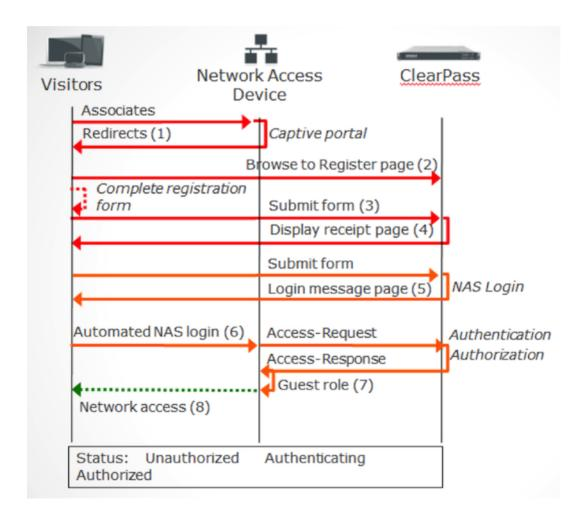
Which of the following authentication protocols can be used for authenticatingWindows clients that are Onboarded? (Choose 2)

- A. PEAP with MSCHAPv2
- B. EAP-GTC
- C. EAP-TLS
- D. PAP
- E. CHAP

Answer: A,C

Question No:5

Refer to the screenshot below outlining a guest Self-Registration with Sponsor Approval workflow:



At which stage is an email request sent to the sponsor?

- A. After 'Redirects (1)'
- B. After 'Submit form (3)'
- C. After 'Login Message page (5)'

- D. After 'Automated NAS login (6)'
- E. After 'Guest Role (7)'

Answer: B

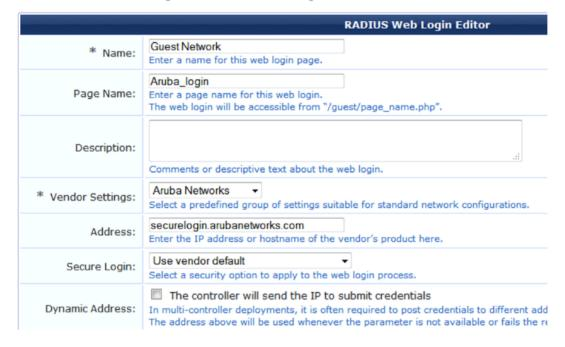
Question No: 6

Referto the screenshot in the diagram below, as seen when configuring a Web Login Page in ClearPass Guest:

Home » Configuration » Web Logins

RADIUS Web Login

Use this form to make changes to the RADIUS Web Login Guest Network.



What is the page name field used for?

- **A.** For Administrators to access the PHP page, but not guests.
- **B.** For Administrators to reference the page only.
- C. For forming the Web Login Page URL.
- **D.** For forming the Web Login Page URL and the page name that guests must configure on their laptop wireless supplicant.
- **E.** For forming the Web Login Page URL where Administrators add guest users.

Answer: C

Question No:7

Which of the following is NOT a function of ClearPass Onboard?

- A. Configure network settings
- B. Provision device credentials
- C. Remote wipe &control
- D. Revoke device credentials
- E. Provisioning of VPN Settings

Answer: C

Question No:8

Refer to the following configuration for a VLAN Enforcement Policy:

Configuration » Enforcement » Policies » Edit - Vlan enforcement

Enforcement Policies - Vlan enforcement



Based on the Policy configuration, if an Engineer connects to the network on Saturday using RADIUS authentication, what VLAN will be assigned?

- A. Full Access VLAN
- B. Employee Vlan
- C. Deny Access
- D. Internet VLAN
- **E.** There is not enough data to determine the VLAN result.

Answer: D

HP HPE6-A14: Practice Test

Question No:9

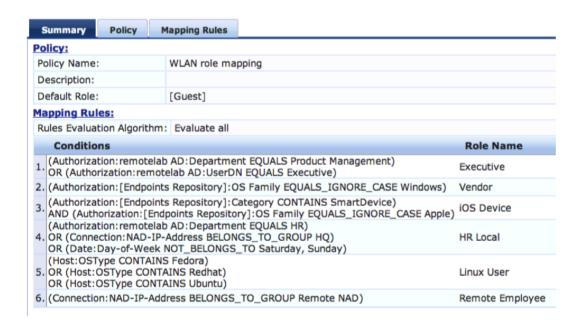
What is the function of ClearPass Onboard?

- A. Provide guest access for visitors to connect to the network
- B. Process authentication requests based on policy services
- **C.** Profile devices connecting to the network
- **D.** Provision personal devices to securely connect to the network
- E. To allow a windows machine to use machine authentication to access the network

Answer: D

Question No: 10

Refer to the screen capture below



If a user from the department "HR" connects on Monday to a switch that belongs to the Device Group Remote NAD, what roles are assigned to the user in Clearpass? (Choose 2)

- A. Executive
- **B.** Remote Employee
- C. iOS Device
- D. Guest
- E. HR Local

Answer: B,E